

A special report on residential real estate sales in the Wood River Valley for 2019.

KETCHUM

HAILEY



The forecast for the Sun Valley real estate market for 2020 will be driven by one word: inventory. Currently, there is a four-month supply of resort area condos for sale. In the single-family home market, the supply of active listings will last six months. In the city of Hailey, the number of single-family nomes listed for sale is less than a three-month supply. This acute

shortage of inventory at certain price points creates a Seller's market and will likely lead to continued increase in residential real estate prices.

Windermere Real Estate always has the latest data on the Sun Valley real estate market so we can help you make informed decisions and realize your real estate dreams. We are here to help. We are here to serve you.

SINGLE FAMILY HOMES

SHALL TAMILITIONLES						
	NUMBER SOLD			N SOLD Q.FT.	MEDIAN SOLD PRICE	
AREA	2018	2019	2018	2019	2018	2019
North Ketchum	24	8	\$326	\$406	\$955,000	\$1,185,000
Warm Springs	25	27	\$510	\$493	\$1,500,00	\$1,100,000
Ketchum	19	31	\$493	\$540	\$1,212,500	\$1,500,000
Elkhorn	20	27	\$385	\$390	\$1,212,000	\$1,405,000
Sun Valley	14	17	\$530	\$559	\$1,845,000	\$2,383,000
Mid-Valley	51	38	\$326	\$341	\$1,100,000	\$947,500
Hailey	164	135	\$231	\$248	\$390,000	\$436,000
Bellevue	42	42	\$198	\$203	\$307,750	\$387,500
South Blaine Co.	17	16	\$145	\$130	\$216,420	\$225,000
TOTAL	376	341				

For more stats and information, please visit WindermereSunValley.com

RESORT CONDOS / TOWNHOUSES

	NUMBER SOLD		MEDIAN SOLD \$/SQ.FT.		MEDIAN SOLD PRICE	
AREA	2018	2019	2018	2019	2018	2019
Warm Springs	38	39	\$358	\$356	\$400,000	\$315,000
Ketchum	104	90	\$382	\$426	\$587,500	\$584,750
Elkhorn	83	74	\$284	\$327	\$333,000	\$360,875
Sun Valley	41	41	\$409	\$441	\$500,00	\$515,000
TOTAL	266	244				



INVENTORY COMPARED TO SALES RESIDENTIAL AND CONDOS/TOWNHOUSES

PRICE RANGE	CURRENT LISTINGS	SALES 2018	SALES 2019
\$1 to \$149,999	3	31	18
\$150,000 to \$299,999	28	187	153
\$300,000 to \$599,999	73	268	249
\$600,000 to \$999,999	69	122	123
\$1,000,000 to \$1,999,999	73	100	91
\$2,000,000 to \$4,999,999	97	41	45
Over \$5,000,000	20	7	3
TOTAL	363	756	682

HISTORICAL PERSPECTIVE

YEAR	SOLD UNITS	DOLLAR VOLUME	MEDIAN PRICE			
2010	427	\$327,386,608	\$347,500			
2011	524	\$288,882,486	\$235,500			
2012	754	\$397,921,750	\$212,250			
2013	732	\$329,825,157	\$265,000			
2014	672	\$415,941,772	\$305,000			
2015	758	\$435,310,834	\$325,000			
2016	784	\$404,362,965	\$290,500			
2017	959	\$627,569,444	\$340,000			
2018	1027	\$660,226,791	\$365,000			
2019	969	\$640,747,961	\$385,000			



Photo Credit: Josh W

HAILEY SINGLE FAMILY HOMES BY NEIGHBORHOOD

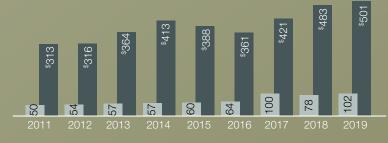
AREA	NUMBER SOLD	MEDIAN PRICE PER SQ. FT.	MEDIAN SOLD PRICE
China Gardens	4	\$515	\$341,250
Croy Canyon	5	\$305	\$769,000
Deerfield	10	\$259	\$465,000
Della View	1	\$222	\$475,000
Hailey Replat	3	\$278	\$467,500
Hailey Townsite	14	\$222	\$405,000
Hiawatha Estates	4	\$171	\$432,000
Northridge	13	\$264	\$729,000
Other	15	\$216	\$320,500
Woodside	66	\$231	\$305,000
TOTAL	135		

HAILEY SINGLE FAMILY HOMES BY YEAR

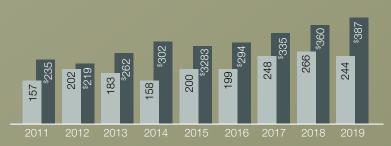
	PER SQ. FT.	PRICE
71	\$177	\$288,000
78	\$149	\$240,088
96	\$111	\$169,000
170	\$108	\$185,000
131	\$143	\$235,000
92	\$171	\$312,500
129	\$181	\$303,500
137	\$182	\$330,000
135	\$212	\$360,000
164	\$231	\$390,000
135	\$248	\$436,000
	78 96 170 131 92 129 137 135 164	78 \$149 96 \$111 170 \$108 131 \$143 92 \$171 129 \$181 137 \$182 135 \$212 164 \$231

Less inventory results in fewer sales. The number of sold listings in 2019 decreased 10 percent while the median selling price increased 6.7%

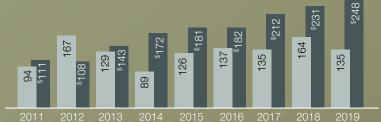




RESORT AREA SINGLE FAMILY







HAILEY SINGLE FAMILY

KETCHUM AGENTS

Alan Reynolds	208-720-4216
Cheryl Concannon	208-720-4806
Chris Grathwohl	208-720-5690
Danny Sundali	208-721-2523
Elisabeth Grabher	208-720-2171
Jandina Gelormino	208-481-0899
Jim Carkonen	208-727-1570
Joanne Zwingenberg	208-309-1107
Lance Cole	208-870-1818
Lindi Lewallen	208-720-3252
Logan Frederickson	208-691-9164
Maureen Pressley	208-720-4595

/IB Davis	208-721-2877
lick Maricich	208-720-2545
Phil Doerflein	208-721-2539
Rachel Wolfe	208-720-0010
Rex Robinson	208-450-9438
Rod Jones	208-720-6245
Russ Porter	208-720-2603
Sara Gorham	208-720-3797
Scott Mary	208-720-0888
Shannon Flavin	208-450-9273
Suzanne Hausner	208-720-2147
Vendy Carter	208-720-4388

	. J J
Anna Mathieu	208-309-1329
Doug Niedrich	208-720-2088
Gail Wilson Norgren	208-721-0494
Kathy Morell	208-481-0330
Kris Halle	208-720-7319
Marcia Dibbs	208-721-2594
Michelle Sabina	503-758-9163
Monica Hebert	208-720-5675
Randy Flood	208-720-0776
Robbie Cowan	208-720-3504
Sharon Dohse	208-309-1161

HAILEY AGENTS

Broker/Owner: Dan Gorham 208-720-4077

THANK YOU

We understand our clients are the basis of our success and the foundation of our reputation. We guide the home buying and selling process by solving people's needs and fulfilling their wants.



WindermereSunValley.com